# **Showing lyrics on Playlists**

Last Modified on 11/27/2024 3:27 pm PST

By default, the **Title**, **Album**, and **Artist** metadata for your Tracks will be visible on your Playlist share pages. You can also choose to **Show lyrics**.

## At a glance

Once the **Show lyrics** setting is enabled, an "i" symbol will appear next to any Tracks that contain lyrics.



Clicking on this symbol will open a new window with the Track lyrics displayed.



This setting is controlled at the Playlist level.

## **Showing lyrics on Tracks in Playlists**

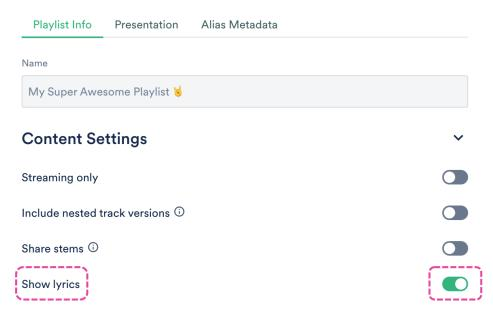
There are two ways to do this:

- from Playlist Settings
- when **editing** your Playlist

#### **From Playlist Settings**

- 1. Open the Playlist menu (:).
- 2. Select Playlist Settings.
- 3. From the Playlist Info tab, under Content Settings, set the Show lyrics toggle to ON.

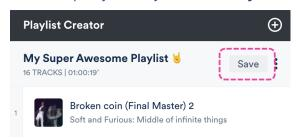
### **Playlist Settings**



4. Click the **Save Playlist** button.

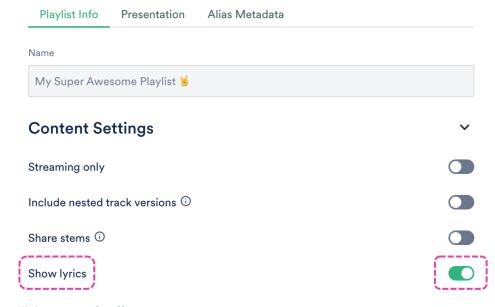
## When editing your Playlist

- 1. Open the Playlist menu (:).
- 2. Select Edit playlist.
- 3. This will open your Playlist in the **Playlist Creator**. From the Playlist Creator, click **Save**.



4. In the Save Playlist menu, from the Playlist Info tab, set the Show lyrics toggle to ON.

# **Save Playlist**



5. Click **Save Playlist**.