Searching Across DISCO

Last Modified on 07/17/2025 10:38 am PDT

MultiDISCO Search feature guide (for music supervisors)

MultiDISCO Search is a feature for music supervisors to make finding Tracks from opted-in **DISCO Catalogs** *even easier*. It works alongside our existing search function, as well as Similarity Search, and is super easy to use, *without* leaving your own DISCO!

At a glance

Check out this quick video from the School of DISCO explaining MultiDISCO Search:

Using MultiDISCO Search (for music supervisors)

The below is intended for users on a DISCO **supervisor** plan:

1. Do a keyword search* or a Similarity Search using the top bar of your DISCO.



*At this time, MultiDISCO search is not supported for Advanced searches (that include filters).

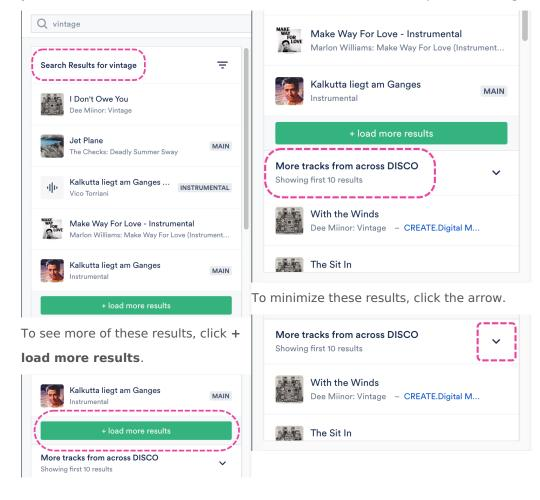
2. A **Search Results** feed will appear with two separate panes:

The top pane shows results from

The bottom pane, labeled More tracks from across

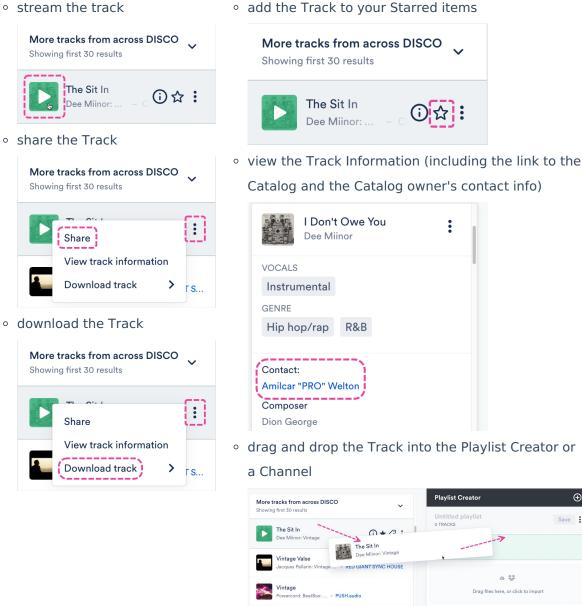
your *own* DISCO.

DISCO, shows results from opted-in Catalogs.



- 3. Only the first 10 results under **More tracks from across DISCO** will be shown, but more will load as you continue scrolling.
- 4. Right from the comfort of your own DISCO, you can:

• stream the track

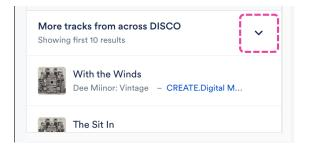


Ð

Save

Hiding the MultiDISCO Search results

If you would rather only see search results from your own DISCO, you can minimize the MultiDISCO Search results pane by clicking the arrow:



These results will stay minimized for subsequent searches.



The difference between MultiDISCO search and Discover Music

MultiDISCO Search

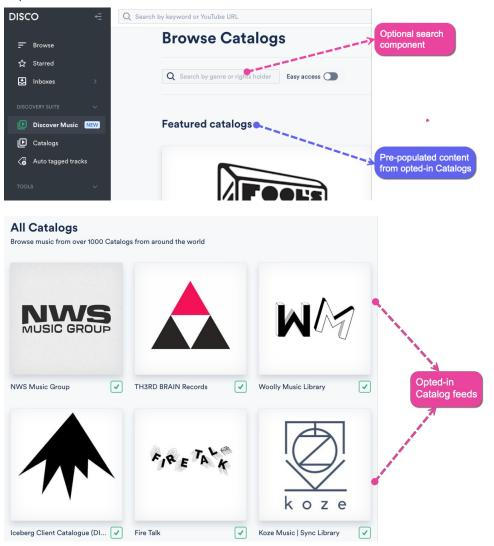
MultiDISCO Search is available on supervisor plans. It is *not* a separate tool, as it is integrated with the existing search function in the top bar of a supervisor DISCO. Once a search is performed, a feed of search results will populate with two panes: the first containing Tracks and Playlists from their *own* DISCO, and the second containing Tracks and Playlists from the opted-in Catalogs of *other* DISCOs. Once the supervisor finds something of interest, they can click to open the Track in the explorer of their own DISCO.



Discover Music

Discover Music is another feature specific to supervisor plans. It is a *separate* tool found under

the **Discovery Suite** menu in the left sidebar of a supervisor DISCO. The Discover Music page presents supervisors with an existing feed of opted-in Catalogs (not individual Tracks) to browse through, without having to search. But, there is also a search component on the page that can be used. Once the supervisor finds something of interest, they can click to open the Catalog in a separate tab or window.



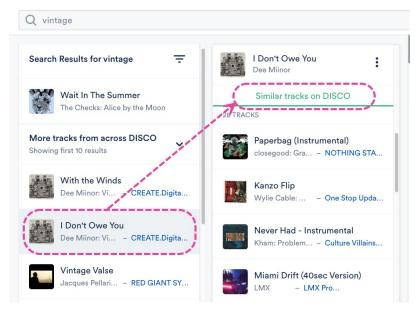
In summary, the key differences between **MultiDISCO Search** and **Discover Music** are:

MultiDISCO Search	Discover Music
is integrated with the	is a separate tool
existing search function	
requires a search to be	content is pre-populated on
performed to find content	the page (search is optional)
presents a feed of individual	presents a feed of Catalogs,
Tracks	not individual Tracks

How Similarity Search works with MultiDISCO Search

A Similarity Search is performed when you select a Track from the MultiDISCO Search results. The Similarity Search results will populate in the **Similar tracks on DISCO** tab in the Track

information column in the Explorer:



Setting your DISCO Catalog content to appear in MultiDISCO Search results (for rights holders)

The below is intended for **rights holders** on DISCO who are using Catalogs and want to make their content readily available for music supervisors:

If you'd like your Catalog Tracks to appear in MultiDISCO Search, you'll need to publish your Catalog and enable the Easy access setting to opt-in.

< Catalogs	
My Catalog	
You're using 68 of your 1000 Catalogs track quota.	